AFTERCARE INSTRUCTIONS

These products have a high quality, durable finish which in order to preserve, should be treated with care.

Clean with warm soapy water and a soft damp cloth only.

Cleaning products, including non-scratch ones could damage the finish.

CUSTOMER SERVICE


t: +44(0)208 686 5100 e: technical@saneux.com

lain Stewart Centre, Beehive Ring Road, Gatwick, RH6 0PB

www.saneux.com

FLUSHE

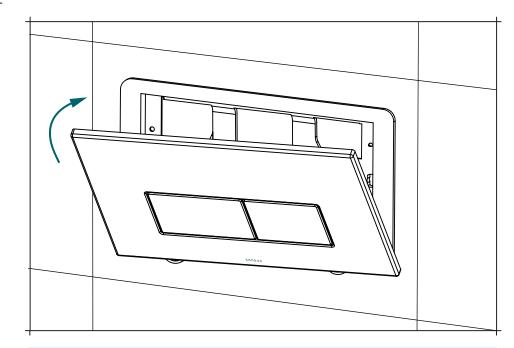
INSTALLATION INSTRUCTIONS

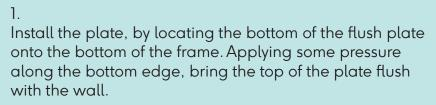


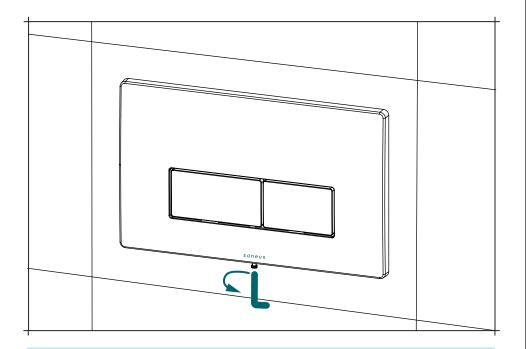
FP001

saneux

4 V1.AJ.3/24







Using the grub screw & allen key provided, tighten the grub screw until it is flush with the bottom of the plate.