INDIGO 80X45CM WASHBASIN 1TH



PRODUCT INFORMATION

Gloss White
185mm
800mm
450mm
Ceramic
20.8kg

Product Code: 70002

DESCRIPTION

INDIGO 80 x 45cm washbasin with **1 tap hole**.

Designed for the contemporary home, the INDIGO range is highly versatile. Proven fact: the deeper the basin, the less the splashing...small wonder that coupled with the modest price tag, this range is fast becomming an architect/interior designer favorite. Available with a wall-mounted 1&2 drawer units or floor-standing 2-door unit for the 50/60cm basins; in white gloss or grey gloss.

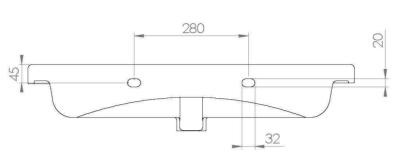
Overflow ring needs to be purchased separately on our spares website.

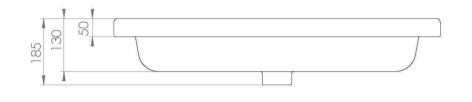
Dimensions - 800 mm (w) x 450 mm (d) x 45mm (h)

Projection - 45 cm

Extra tap holes can be drilled where required, please add code ETH to your order to request extra tap holes (x 1 per extra hole)

TECHNICAL DRAWING





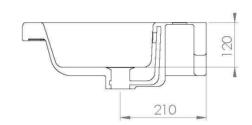



Image not found or type unknown



Saneux reserves the right to alter the specifications and product range without prior notice. Dimensions are given as a guide only. Dimensions should not be used for surrounding furniture, fixtures and fittings until the product is on site.

https://saneux.com/products/indigo-80x45cm-washbasin-1th