I-LINE 50X48CM WASHBASIN 1TH



PRODUCT INFORMATION

Finish:	Gloss White
Height:	150mm
Width:	505mm
Depth:	480mm
Material	Ceramic

Product Code: 60620

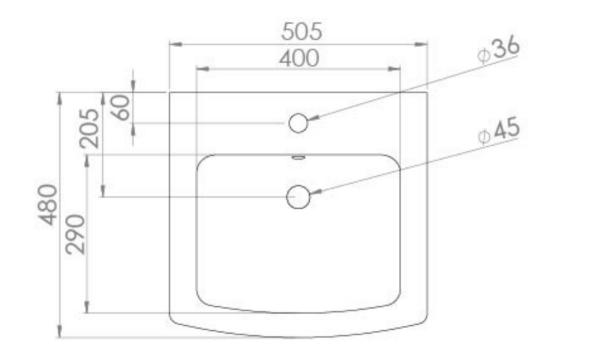
DESCRIPTION

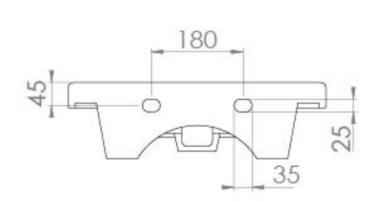
An elegant, modern washbasin w/1 tap hole. Also available with extra full or half-pedestal.

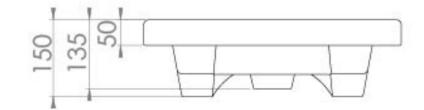
Dimensions - 500 mm (w) x 430 mm (d) x 135 mm (h)

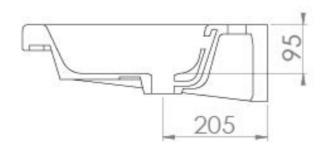
Extra tap holes can be drilled where required, please add code ETH to your order to request extra tap holes (x 1 per extra hole)

TECHNICAL DRAWING









Saneux reserves the right to alter the specifications and product range without prior notice. Dimensions are given as a guide only. Dimensions should not be used for surrounding furniture, fixtures and fittings until the product is on site.

https://saneux.com/products/i-line-50x48cm-washbasin-1th