
TOILET SEAT HINGE COVER - BRUSHED BRASS - FOR MATSO1



PRODUCT INFORMATION

Finish: Brushed Brass

Height: 9mm

Width: 46mm

Depth: 46mm

Weight 0.2kg

Guarantee 2 years

Range Pairing Matteo

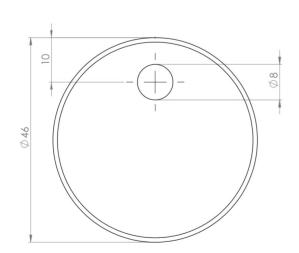
Product Code: TSHC.BB


DESCRIPTION

Complete your brushed brass bathroom by adding these toilet seat hinge covers. It's the finer details like this that make all the difference. Comes with 2 hinge covers.

*Compatible with the MATTEO soft close toilet seat (MATS01), UNI Soft close toilet seat (66101, 66102) & Austen soft close toilet seat (50073)

TECHNICAL DRAWING





Saneux reserves the right to alter the specifications and product range without prior notice. Dimensions are given as a guide only. Dimensions should not be used for surrounding furniture, fixtures and fittings until the product is on site.